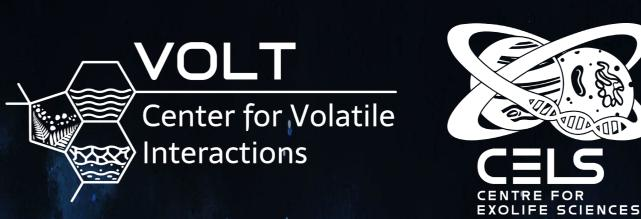

# Volatile organic compounds from halophilic Greenlandic bacteria as potential biomarkers of life on exoplanets

Miguel Ángel Salinas García<sup>1-3</sup> & Anders Priemé<sup>1-3</sup> (1) Centre for Exolife Sciences (CELS), Niels Bohr Institute, University of Copenhagen, Øster Voldgade 5, DK 1350, Copenhagen, Denmark (2) Section of Microbiology, Department of Biology University of Copenhagen, Universitetsparken 15, DK-2100 Copenhagen, Denmark (3) Center for Volatile Interactions, Department of Biology, University of Copenhagen, Universitetsparken 15, DK-2100 Copenhagen, Denmark

Contact email: miguel.garcia@bio.ku.dk





UNIVERSITY OI

COPENHAGEN

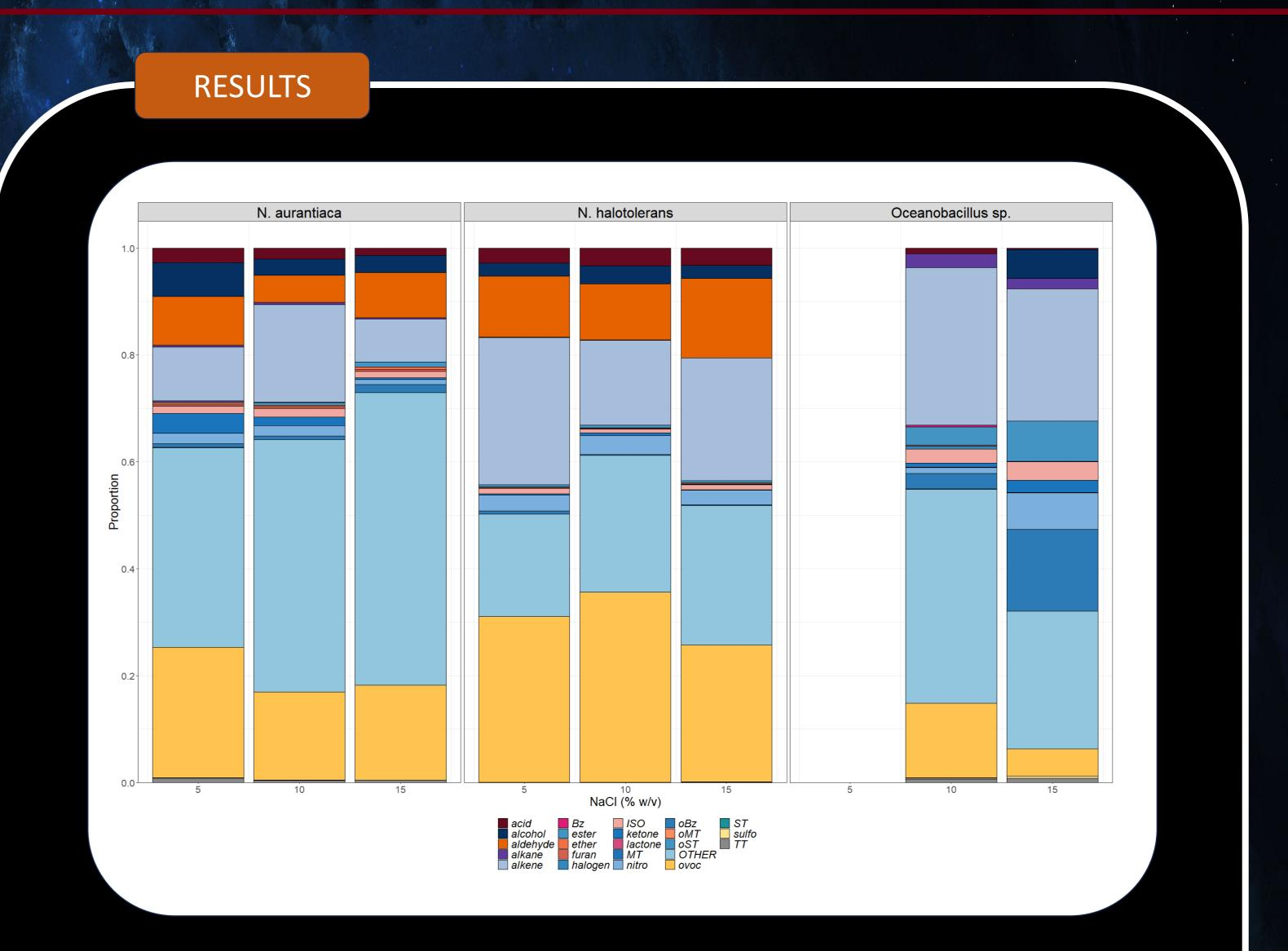


## INTRODUCTION

The direct observation of extraterrestrial life is hindered by technological limitations, necessitating the exploration of biomarkers as indicators of life beyond Earth's confines. Biogenic Volatile Organic Compounds (BVOCs) are one such potential biomarkers, because some are unequivocally biogenic and can contain chiral centers that can reveal enzymatic biases. Furthermore, in the presence of a well-established biosphere, BVOCs can measurably influence atmospheric chemistry and cloud formation on a global scale.

Peary Land (Northern Greenland) is characterized by low precipitation (25mm/yr) and low temperatures (annual average of -15°C), properties which makes this polar desert a terrestrial analogue of cold desert planets like Mars. Salinity can affect the freezing point of water, which is relevant in cold desert planets where liquid water may be scarce. Therefore, it is important to detail metabolic changes under such conditions. To investigate the potential of BVOCs as biomarkers, three psychrophilic, halophilic, grampositive bacterial strains isolated from this harsh region (Nesterenkonia aurantiaca, N. halotolerants and Oceanobacillus sp.) were grown under different NaCl concentrations (5, 10 and 15%), and the volatiles produced were analyzed. The goal of this project is answering the following hypotheses:

Extremophilic bacteria isolated from North Greenland soils have distinct BVOC emissions. 2. Salinity affects the BVOC emissions from these bacteria.



3. The BVOC emissions can be used as biomarkers for the presence of extraterrestrial life.

Through this research, we aim to shed light on the potential utility of BVOCs as biomarkers in extraterrestrial settings.

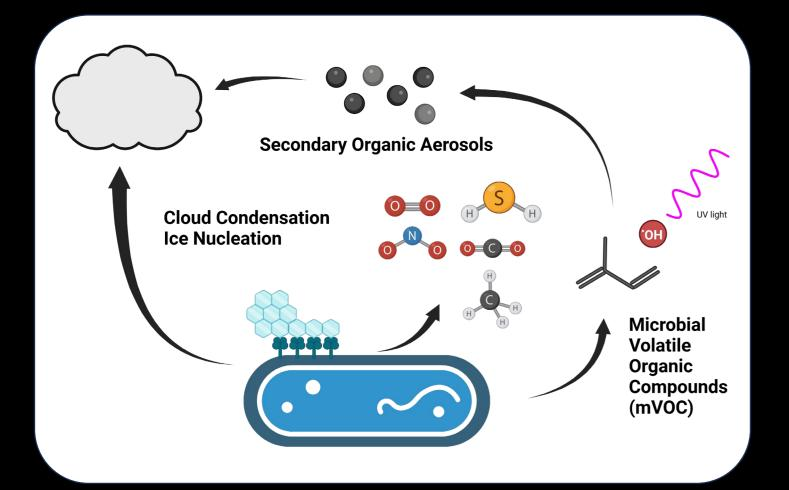


Figure 1. The biosphere and the atmosphere are inevitably linked. All life, including bacteria, release and consume a variety of gases, including BVOCs. These BVOCs affect redox balance of the atmosphere by reacting with hydroxyl radicals and other reactive species to produce  $NO_x$ ,  $O_3$  and secondary organic aerosols, which can have cloud nucleating properties. Furthermore, some bacteria produce Ice Nucleating Proteins, which nucleate ice in supercooled cloud droplets and induce precipitation.



Figure 2. Growth of the selected strains in HM medium (1) under different salinity after 6 days. The response was calculated by fitting  $OD_{600}$  data measured at regular intervals to a Gompertz model, and then

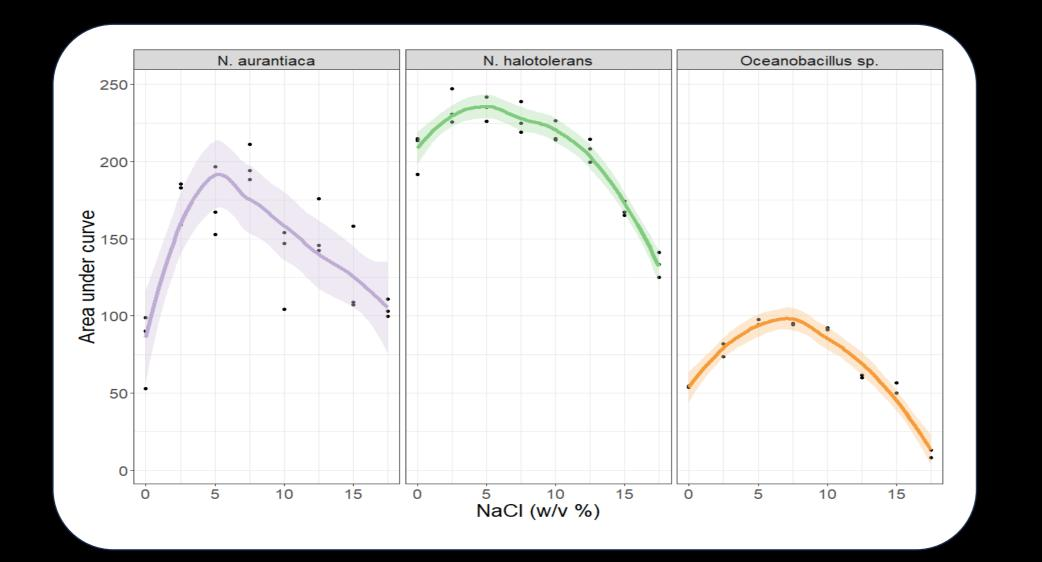
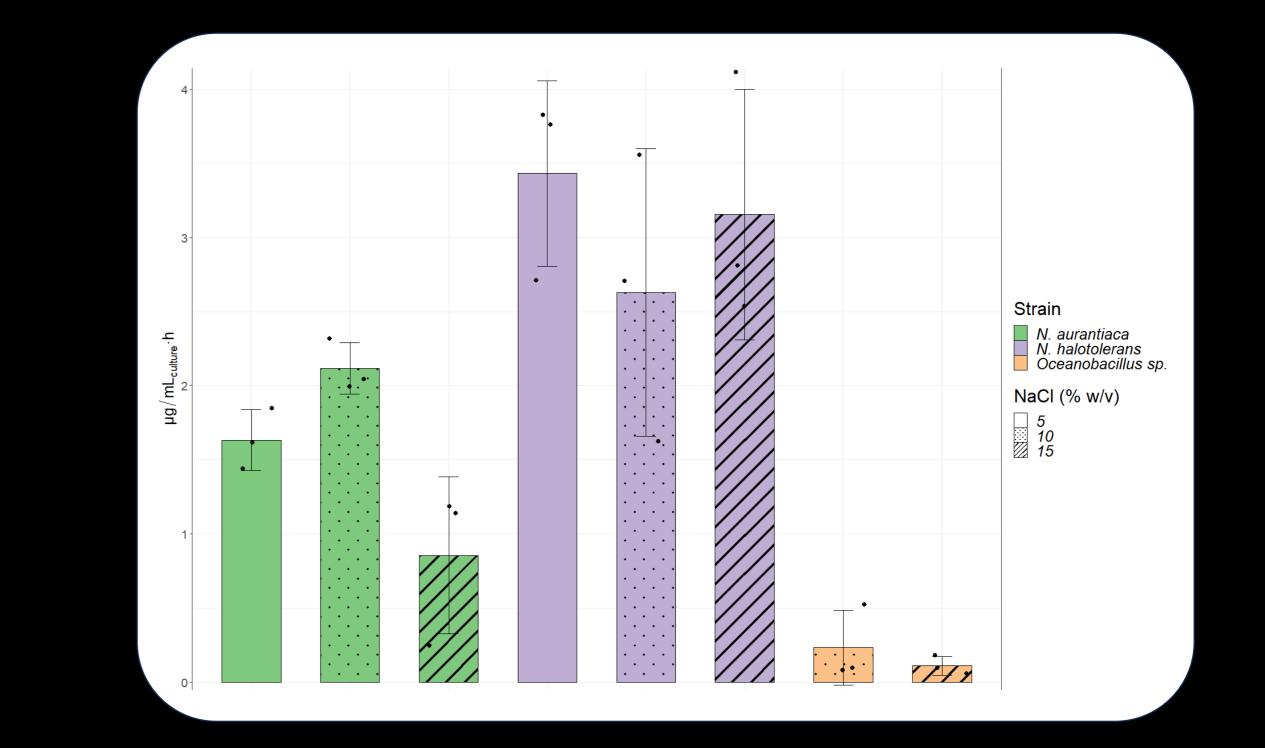


Figure 5. Average (n=3) blend of VOCs. Initials stand for benzenoid (Bz), isoprene (ISO), monoterpene (MT), nitrogenated compound (nitro), oxygenated benzenoid (oBz), oxygenated monoterpene (oMT), oxygenated sesquiterpene (oST), non-identified oxygenated VOC (ovoc), sesquiterpene (ST), sulfur-containing VOC (sulfo), triterpene (TT).



#### calculating the area under the curve.

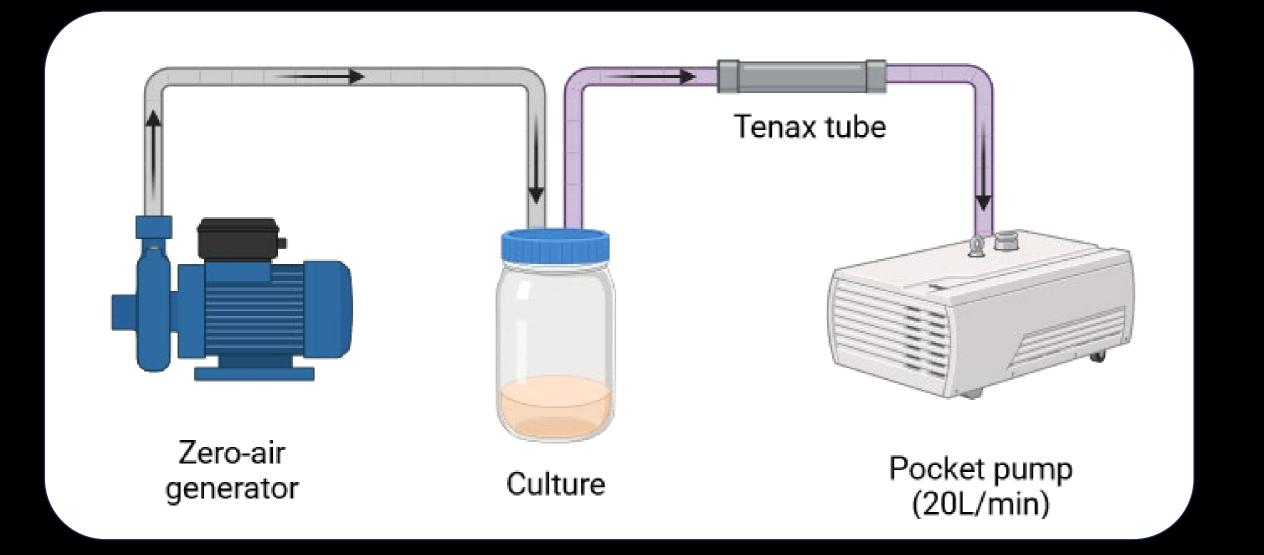
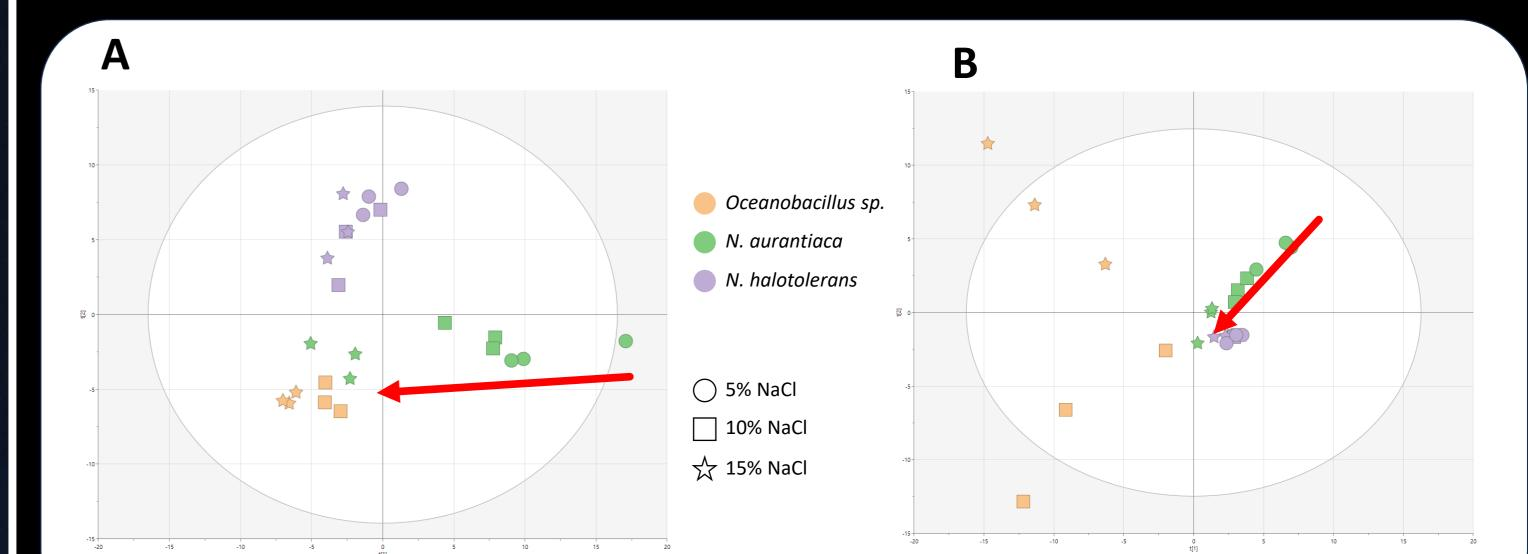


Figure 3. Dynamic headspace setup used to sample the volatiles The volatiles adsorbed to the tubes were later produced by the strains. A zero-air generator was used to produce thermally desorbed and analysed via GC-MS. The VOC-free air. Three conditions were tested: 5, 10 and 15% NaCl GC-MS data was analysed with PARADISe (2). The (w/v). After the cultures were grown aerobically in modified HM compounds were identified based on MS data and the medium (1) at 25°C until the late exponential phase (between 1 NIST14 database. They were then quantified using and 3 days, depending on the conditions and the strain), the premixed standards ran before and after the samples. headspace was sampled for 10 minutes at 35°C with Tenax PDMS tubes. Negative controls were also incubated to subtract volatiles already in the medium during the data analysis.

Figure 4. Total VOC emissions of the strains, in micrograms per millilitre of culture per hour.

Emission rates		
Test	R value	P value
Between strains	0,7292	0,0001
NaCl within <i>N. aurantiaca</i>	0,6543	0,0035
Between Nesterenkonia strains	0,6543	0,0001
VOC blend (%)		
Between strains	0,7059	0,0001
NaCl within <i>N. aurantiaca</i>	0,572	0,0069
Between Nesterenkonia strains	0,692	0,0001

Table 1. Similarity between samples (ANOSIM) (n= 3), for either the absolute emission rates, or the volatile blend. Only the statistically significant (p <0,01) results are shown. An extra test between both Nesterenkonia strains was also made to examine if the difference observed were only on the genus level.



# DISCUSSION, CONCLUSSIONS AND FUTURE DIRECTIONS

- All three strains exhibit distinct BVOC emissions (figure 6), with statistically significant effects of NaCl concentration observed in the case of *N. aurantiaca* (Table 1).
- The primary BVOCs produced by all three strains were 2-methyl-1-butanol, 3-methyl-1-butanol, 2methyl-1-propene, 2-methyl-butanal and 2-pentene.
- Future experiments should include better normalisation techniques to account for different growth rates and population densities, such as flow cytometry.
- We have demonstrated that at least some halophiles produce distinct BVOC blends. This discovery holds potential implications in areas like identification, taxonomy and biotechnology, including the production of biofuels by *Nesterenkonia* (3).
- Looking forward, the detection of these compounds on Earth-like exoplanets will require further technological advancement, but it is important to characterise the emission of these compounds for the time when such technology becomes available.

Figure 6. Principal Component Analysis of the absolute VOC emissions of the samples (A), and the VOC blend of each sample (B). Each strain forms a cluster, and there is a gradient of NaCl in N. aurantiaca (red arrows), corroborating the ANOSIM test results.

## ACKNOWLEDGMENTS

This project is funded by the Novo NordiskFoundation under the NNF Interdisciplinary Synergy Program grant no. NNF19OC0057374; Effects of bacteria on atmospheres of Earth, Mars, and exoplanets -- adapting and identifying life in extraterrestrial environments.

This project is also supported by The Danish National Research Foundation within the Center for Volatile Interactions (VOLT, DNRF168).

### REFERENCES

1. Ventosa, A., Quesada, E., Rodriguez-Valera, F., Ruiz-Berraquero, F. & Ramos-Cormenzana, A. Numerical Taxonomy of Moderately Halophilic Gram-negative Rods. Microbiology 128, 1959-1968 (1982).

2. Johnsen, L. G., Skou, P. B., Khakimov, B. & Bro, R. Gas chromatography – mass spectrometry data processing made easy. Journal of Chromatography A 1503, 57– 64 (2017).

3. Ebrahimi, E., Amiri, H., Asadollahi, M. A. & Shojaosadati, S. A. Efficient butanol production under aerobic conditions by coculture of Clostridium acetobutylicum and Nesterenkonia sp. strain F. Biotechnol Bioeng 117, 392-405 (2020).